

## Demand for Veterinary Medical Education: The Veterinary School Applicant Pool

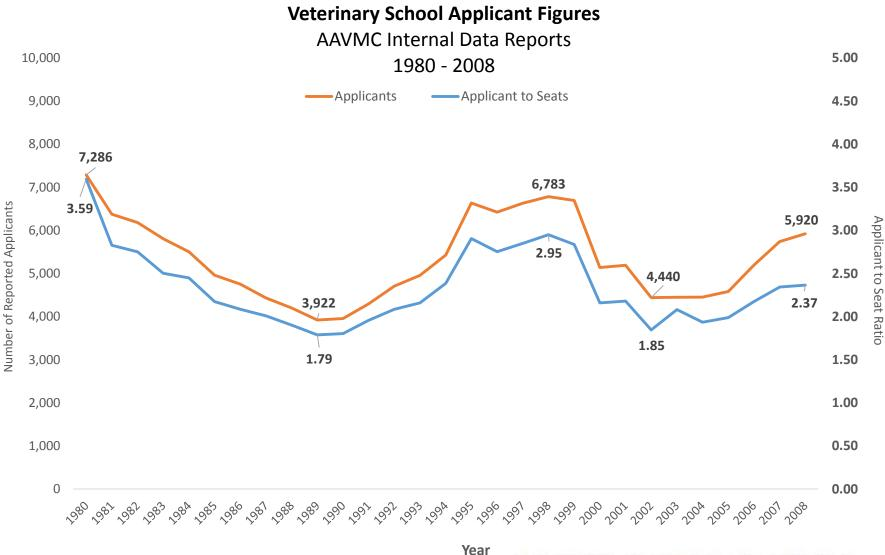
Lisa Greenhill, MPA, EdD Associate Executive Director for Institutional Research & Diversity Association of American Veterinary Medical Colleges



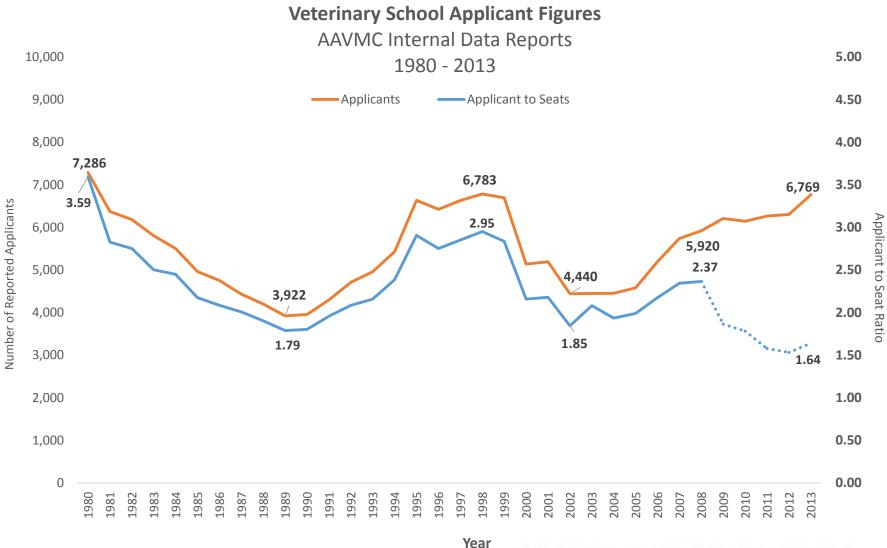
**Veterinary School Applicant Figures AAVMC** Internal Data Reports 10,000 1980 - 2008 Applicants 9,000 8,000 7,286 6,783 7,000 Number of Reported Applicants 5,920 6,000 5,000 4,440 3,922 4,000 3,000 2,000 1,000 0 1995 ~9°° ~9°° 1980 1996 1991 2001 2008 200 200<sup>2</sup> 200<sup>2</sup> 200<sup>2</sup> 200<sup>2</sup> 200<sup>4</sup> 200<sup>5</sup> 200<sup>6</sup>

Year









THE FUTURE OF VETERINARY MEDICINE

ica



### Notes on the Trends

- The number of veterinary school applicants has cycled down approximately every 12-13 years since 1977
- VMCAS accounts for more than 94% of seats in the US
- Enrollment in the US has increased an average of 1.6% per year over the last 33 years
  - The rate of annual growth over the last 10 years is 2.0%
  - The number of US citizens studying outside of the US has increased by 113.8% during the last 6 years
- Lack of international college data before the development of VMCAS prevents an accurate ratio for early years; the ratio may be artificially inflated as a result
- The ratio could fall below 1:1 within 5 years given current conditions, and this could threaten the long term viability of some colleges



# The Applicant Pool

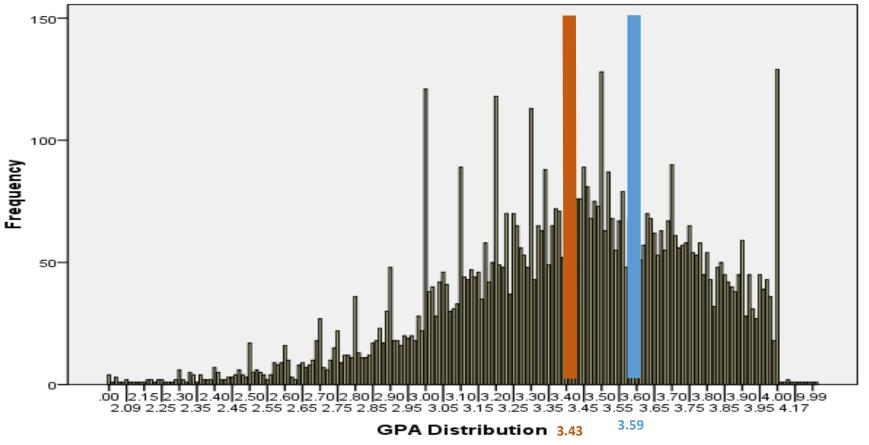
- 84% are female
- 83% have a baccalaureate degree
  - 7% have Master or Doctoral degree
- 82% have pets
  - 60% plan to bring their animal(s) with them to vet school
- 80% are working students
  - 30% are working full time
- 60% became interested in the profession before age 10
- 55% grew up in the suburbs
  - 57% want to practice in the suburbs
- 33% are from the South
- 23% are first generation college attendees
- 16% are from underrepresented minorities



**Distribution of Applicants' Overall GPA** 

VMCAS Applicants

2013



N = 6741, 4.0 Scale Applicants' Mean GPA – 3.43 First Year Students' Mean Pre-Vet GPA – 3.59



## Quality of the Applicant Pool

- GPAs
  - Steadily increasing over time within the applicant pool.
  - The admitted student GPA has also increased.
  - In 2003, the minimum admitted GPA was 2.8; today it is 3.3.
  - 21% of the pool have GPAs between 3.0 3.29.
  - 12% of the pool have less than a 3.0 GPA.
- GRE Scores

2013	Applicant	Admitted
Verbal Percentile	53%	68%
Quantitative Percentile	49%	61%



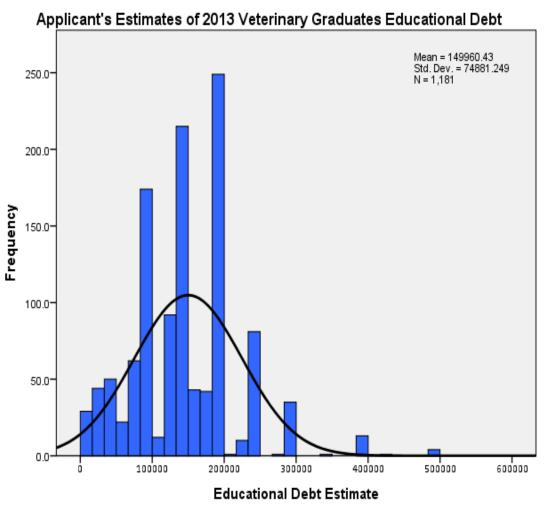
## Quality of the Applicant Pool

- Secondary Admissions Criteria
  - Once the candidates' ability to academically bear the DVM curriculum is determined, the focus increasingly shifts to selecting for professional competencies
    - Critical thinking & problem solving skills
    - Emotional intelligence
    - Communication skills
    - Multicultural acuity
    - Leadership capacity
    - Resiliency



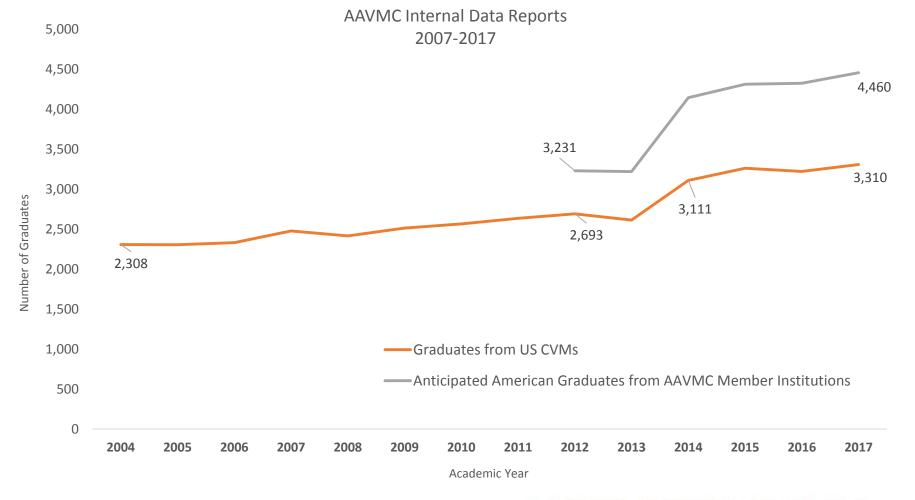
### **Applicant Debt**

- 84.3% of applicants have no more than \$30K in undergraduate debt.
  - 52% have \$10K or less in undergraduate debt.
- Applicants reported a mean of \$150K as 2013 graduating DVM deb.
  - 32.3% of applicants estimated DVM graduate debt of less than \$100K in 2013
  - 26% of DVM graduates have less than \$100K in educational debt.





Total Number of Graduates from Reporting AAVMC Member Institutions





### Conclusions

- A cyclical decline in the number of applicants should be expected.
- The seat to applicant ratio has likely been lower than previously reported because of international enrollment of US students.
- Academically, the applicant pool remains quite competitive.



### Please Direct Inquiries to:

Lisa Greenhill Associate Executive Director for Institutional Research & Diversity Igreenhill@aavmc.org

### This report should be cited as:

Demand for Veterinary Medical Education: The Veterinary School Applicant Pool [Internet].

Washington, DC: Association of American Veterinary Medical Colleges. 20 November, 2014

p. 1 – 13. Available from: <u>http://aavmc.org/data/files/data/demand for veterinary education.pdf</u>